FCI ST100 Series Thermal Mass Flow Meters

Advanced Solutions for Process and Plant Gas Flow Metering

Mass Flow, Temperature and Pressure



And more...

FCI ST100 SERIES



ST100 Series Features

- Direct gas mass flow measuring
- Flow rate, total flow, temperature, pressure measurement
- No moving parts, lowest maintenance
- Temperature service to 850 °F [454 °C]
- Rugged, industrial transmitter enclosure
- Graphic, multivariable LCD readout
- Integral and remote electronics versions
- Multi-gas calibrations
- Multiple analog outputs 4-20 mA, pulse
- HART, FOUNDATION[™] fieldbus, PROFIBUS PA, Modbus RS-485
- Dual-element systems
- Patented VeriCal[™] In-Situ Calibration Verification System
- On-board data logger
- Sensor configurations to optimize application performance
- Extensive selection of process connections
- Agency approvals for hazardous locations

ST100 Series - The Future of Gas Flow Metering

With FCI's new ST100 Series, the science of process gas flow metering has never been so advanced or so future-ready!

ST100 is an all-new thermal dispersion technology gas flow meter that combines feature- and function-rich electronics with the industry's most advanced flow sensors to achieve a truly state-of-the-science flow metering solution for industrial processes and plant applications.

The ST100 Series transmitter is unsurpassed in meeting your current and future need for outputs, process information and communications. Whether your output needs are traditional 4-20 mA analog, frequency/pulse or advanced digital bus communications such as HART, FOUNDATION fieldbus, PROFIBUS or Modbus, ST100 has your solution. What's more, should you ever need to change or upgrade, ST100 can be converted to any of these outputs with a card change, in the field. That takes "never obsolete" to a whole new level.

Then there's ST100's display/readout which brings new meaning to the term "process information." Simply, the ST100's graphical display provides the most comprehensive information on process measurements and conditions of any thermal flow meter available (see page 7).

In the gas stream, ST100 flow elements and process connections ensure the best possible measurements and effective installation. FCI flow element designs have been perfected and optimized through six decades of R&D and real world experience in thermal dispersion technology and flow metering applications. With thermal dispersion there are no moving parts to foul or clog. This results in the greatest reliability and valuable savings on maintenance.

Fast response, accuracy, repeatability and long-life are hallmarks of FCI flow elements available with ST100. And, all new, are the STP models that include pressure measurement. Mass flow, temperature and pressure in a single tap point thermal dispersion meter—that's an industry first and FCI exclusive!

Then, consider other ST100 Series exclusives like dualelement averaging systems (see page 8) and FCI's patented VeriCal option that provides significant cost and time savings by performing dynamic wet calibration verification in-situ, without ever removing the instrument from the process (see page 10). To ensure both ease of installation and a match with your process conditions, the ST100 Series offers a comprehensive selection of process connections and installation options.

Your smart investment in an ST100 Series flow meter is complete with FCI precision calibration. FCI's NIST traceable flow calibration facility is unmatched by any other thermal dispersion flow meter manufacturer. Your ST100 Series flow meter is custom calibrated to exacting process and fluid conditions, essential to providing the highest precision, longest lasting solution that meets its specifications and your specific application.

	ST Series							
Model	ST100 ST100L		ST102		ST110	ST	112	
Basic Type	Insertion In-Line		Insertion		Insertio	n Inse	ertion	
Flow	>	v v		/	>		/	
Temperature	<	~	✓		>		/	
Dual-Element			~				/	
VeriCal In-Situ Calibration Verification					>			
	STP Series							
Model	STP100 STP1		02	STP110		STP	STP112	
Basic Type	Insertion	Insert	ion Insert		ertion	Inser	tion	
Flow	>	 ✓ 			<	 ✓ 	✓	
Temperature	>	 ✓ 	✓		v		v	
Pressure	>	 ✓ 		✓		✓		
Dual-Element		 ✓ 						
VeriCal In-Situ Calibration Verification				~		v		

ST100 Series Model Summary

The ST100 Series is comprised of two core families — the "ST" and the "STP," with nine total models. The "ST" family features instruments that measure both mass flow and temperature. The STP family is an FCI exclusive thermal dispersion flow meter that additionally measures a third parameter – pressure. Within both families are basic single-point models, dual-element averaging systems and models with VeriCal, an FCI patented in-situ calibration verification system.

Find your gas here?

FCI has provided thermal mass flow meter solutions for all of these and more...

Acetaldehyde Acetic Acid Acetone Acetonitrile Acetyl Chloride Air Allyl Chloride Ammonia Aniline Argon Benzene Bio-Gas Boron Trifluoride Bromine Bromobenzene Butadiene Butene Butylene Oxide Butyne Carbon Dioxide Carbon Disulfide Carbon Monoxide Carbon Tetrachloride Carbonyl Sulfide Chlorine Chlorobenzene Chloroethane Chloroform Chloromethane Chloroprene Cis-2-Butene Cis-2-Hexene Compressed Air Cumene Cyanogen Cyclobutane Cyclohexane Cyclooctane Cyclopentane Cyclopropane Decene Deuterium Deuterium Oxide **Diethyl Amine Diethyl Ether Diethyl Ketone Digester Gas** Dimethyl Ether Dimethyl Propane **Dimethyl Sulfide** Ethane Ethanol Ethyl Acetate

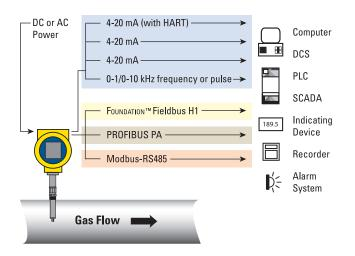
Ethyl Acrylate Ethyl Alcohol Ethyl Amine Ethyl Benzene Ethyl Bromide Ethyl Chloride Ethyl Fluoride Ethyl Mercaptan Ethylene Ethvlene Dichloride Ethylene Oxide Flare Gas Fluorine Fluorobenzene Fluoroform Freon-11 Freon-12 Freon-13 Freon-14 Freon-21 Freon-22 Freon-23 Furan Halon Helium Heptene Hexanol Hexene Hydrazine Hydrogen Hydrogen Bromide Hydrogen Chloride Hydrogen Cyanide Hydrogen Deuteride Hydrogen Fluoride Hydrogen lodide Hydrogen Peroxide Hydrogen Sulfide lodine Isobutane Isobutene Isobutyl Alcohol Isoheptane Isohexane Isooctane Isopentane Isoprene Isopropyl Alcohol Isopropyl Amine

Ketene Krypton Landfill Gas M-Cresol Mercury Methane Methanol Methyl Acetate Methyl Alcohol Methyl Amine Methyl Butane Methyl Fluoride Methyl Formate Methyl Hexane Methyl Hydrazine Methyl Mercaptan Methyl Octane Methyl Pentane Methylal Methylene Chloride Morpholine M-Xylene Naphthalene Natural Gas N-Butane N-Butane N-Butanol N-Butyl Alcohol N-Decane N-Dodecane Neon Neopentane N-Heptane N-Hexane Nitric Oxide Nitrogen Nitrogen Dioxide Nitromethane Nitrous Oxide N-Nonane N-Octane Nonene N-Pentane N-Propanol N-Propyl Alcohol N-Propyl Amine N-Undecane Octene Oxygen 0-Xylene Ozone Pentanol Pentene

Phenol Phosgene Propadiene Propane Propanol Propyl Chloride Propylene Propylene Oxide Propyne P-Xylene R-11 R-12 R-13 R-13B1 R-14 R-21 R-22 R-23 R-112 R-113 R-114 R-114B2 R-115 R-116 R-134A R-142B R-152A R-216 R-500 R-502 R-503 R-504 R-C318 Radon Silane Silicon Tetrachloride Styrene Sulfur Dioxide Sulfur Hexafluoride Sulfur Trioxide Superheated Thiophene Titanium Tetrachloride Toluene Trans-2-Butene Trimethyl Amine Triptane Uranium Hexafluoride Vinvl Acetate Vinyl Chloride Vinyl Fluoride Vinvl Formate

Inputs, Outputs and Bus Communications for Today and Tomorrow

ST100 Series' extensive and comprehensive offering of fieldinterchangeable outputs is your assurance of compatibility with your process control system for the long term. Whether your network is analog based or bus comm based, there is a compatible solution with ST100. And, if your plant has ever considered changing or upgrading system communications in the future, the ST100 Series is ready to change with you. Each of the ST100 output types is modular and completely interchangeable in the field, at any time. This assures adaptability and compatibility with your process measurement and control strategy-today and tomorrow.



Analog Outputs with HART

Comprehensive, scalable and flexible describe the ST100 Series' analog outputs bundle. The analog output card features triple 4-20 mA outputs that are fully assignable to flow rate and/or temperature, and with STP models, pressure. All 4-20 mA outputs are user scalable to represent the full range or any subset and are fully assignable to any of the measured variables. Outputs are isolated and have fault indication per NAMUR NE43 guidelines, user selectable for high (>21.0 mA) or low (<3.6 mA).

Additionally, full two-way HART communication is included and available over the #1 4-20 mA output. The analog card also includes a user selectable 0-1kHz or 0-10kHz frequency or pulse output of flow. The frequency output is proportional to flow rate while the pulse output can be used for external flow totalizers.

Digital Bus Communications Options

The ST100 Series features the most comprehensive selection of digital bus communications available in a thermal dispersion flow meter. All bus communications provide actual measurements, including flow rate, total flow, temperature and, with STP models, pressure. Instrument diagnostics and service information are continuously accessible via the bus. All ST100 Series user set-up and configuration parameters may also be performed over the bus.

Included with the analog output cards is a two-way HART bus over the #1 4-20 mA output. The HART bus complies with revision level 7 protocol and is fully compatible with all versions of HART field communicators and HART control systems.

Instead of analog outputs / HART, you can select a digital bus of: FOUNDATION fieldbus H1, PROFIBUS PA or Modbus RS-485. These bus options are full two-way I/O communications.

HART, FOUNDATION fieldbus and PROFIBUS communication options are provided with device interface software, either EDD or DTM type, for easy, seamless integration with process control systems and PC-based frame applications such as PACTware. These software packages and updates can be downloaded from FCI's website and from the respective bus organization's websites. FCI obtains registration and certification on its products from the respective bus organizations.*





www.hartcomm.org

www.profibus.com www.fieldbus.org * ST100 Series is a certified and registered device with Foundation

fieldbus. Registered features include alarms and events, function block linking, trending, multi-bit alert reporting and field diagnostics. The ST100 was one of the first two devices to be compliant and certified with advanced field diagnostics. Manufacturer ID (HEX) 01FC49.

ST100 Series is certified and registered with HART, registration number L2-06-1000-168. Manufacturer ID (HEX) 00A6.

Digital I/O Ports

All ST100 Series models include a USB port for connection to a laptop or other computer for all user set-up programming, field enactable device changes and servicing diagnostics. Also provided standard is an Ethernet 10/100 network port designed to facilitate remote access by FCI service personnel to perform service and diagnostics. Temporary connection to both USB and Ethernet connections can be made easily by removing the rear cover of the instrument enclosure, or the unit can be permanently attached through the conduit ports.

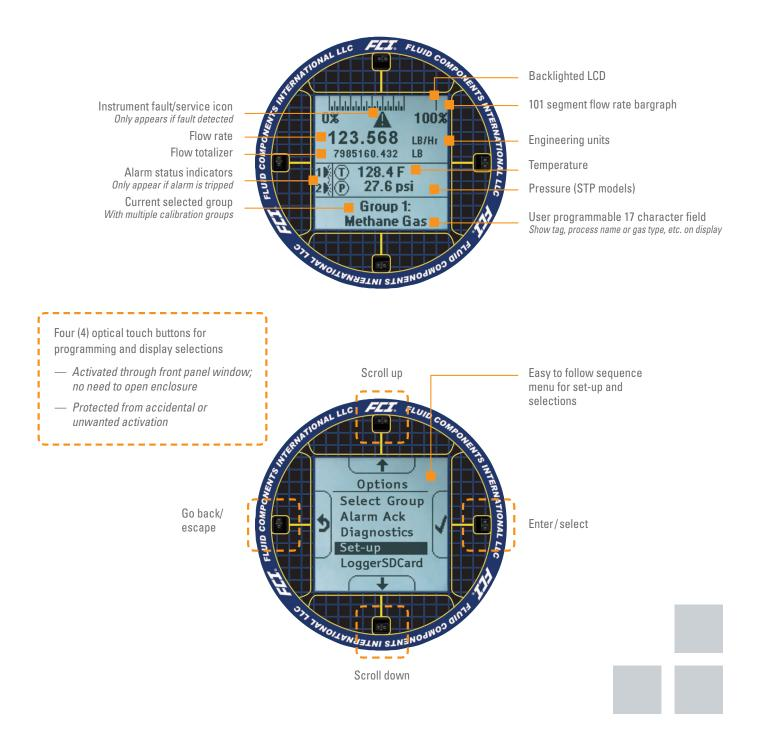
Digital Display / Readout

The ST100 Series' optional digital readout provides a best-in-class information suite, backlighted LCD and four (4) optical touch buttons. The display backlight has a unique proximity detector that illuminates it only when a person approaches, or can be set to "always on." The display and button functions can be rotated electronically, via the buttons, in 90° increments to optimize display viewing and button activations.

The display buttons provide convenient, ready access to all instrument set-up and programming, as well as diagnostics and

troubleshooting. (In the blind unit, these functions must be performed through the USB port or bus communications.) These buttons are activated through the front panel glass. There is no need to open the enclosure or declassify a hazardous area to perform functions. An atypical button sequence is required for button activation which prevents accidental or unauthorized access to the menus.

The display provides readouts of the process variables and service diagnostics. The normal process measuring mode screen is the most comprehensive of any thermal dispersion flow meter available.




Sensors Optimized to Meet the Application





S Style

Element



To maximize performance and long life for your applications, ST100 Series is engineered and offered with a choice of flow element styles. The

–FPC style is an exclusive FCI design that features a patent-pending flow conditioner, fast response time and a protective shroud. For many applications with clean gases and for compressed air using an insertion style instrument, the –FPC is the recommended solution. For the in-line Model ST100L, and instruments with the VeriCal option, the –FP is the preferred solution. In other applications such as wet, dirty, erosive, or corrosive gases or with rapidly changing flow rates, where response time is less important, the –S is regularly specified. Table 1 provides a summary of conditions and characteristics to consider in selecting a flow element style.

Extensive Selection of Process Connections

An unmatched selection of process connection choices assures a match for any installation requirements.

Insertion flow meters – For most applications an adjustable "U" length (insertion depth) configured with compression fittings offers the most installation flexibility. Adjustable elements are available in 6 inch [152 mm], 12 inch [305 mm], 21 inch [533 mm], 36 inch [914 mm], and 60 inch [1524 mm] lengths. All adjustable "U" elements include permanent, laser-etched depth gauge markings, in both inches and millimeters, to ensure accurate insertion depth within the installation. Male NPT compression fittings are available in either 3/4 inch or 1 inch, with Teflon or metal ferrules, or with a tapped and threaded ANSI or DIN flange. Fixed length elements made to your specifications with a fixed threaded fitting or a welded ANSI or DIN flange are also available for all ST100 Series models.

For hot tap installations, retractable packing glands with a choice of pressure rating and packing material are available for all ST100 insertion flow meter models. Pressure service ratings of either 50 psi [3,4 bar] or 500 psi [34 bar] are standard with higher ratings available on special request. To ensure compatibility with the process fluid and integrity of the installation, packing material is selectable as either graphite or Teflon¹.

In-line flow meter (Model ST100L) – The spool-piece flow body length is nine times its nominal diameter, and can be fabricated as required with male NPT, female NPT, ANSI flange or DIN flange and butt weld prepared process connections.

- ¹ Teflon packing material may be required for certain process media such as ozone, chlorine or bromine; consult FCI's AVAL program for recommendation
- ² Chromium carbide coating also available contact FCI

Flow Element	-FPC	–FP	- \$
Conditions or Characteristics			
All clean gases			
Air/compressed air			
Slightly dirty gases			
Damp/moist gases			
Very dirty gases	\otimes		
Wet gases	\odot		
Erosive ²	\odot	\bigcirc	
Corrosive	\odot	\bigcirc	
Particulates in flow stream ²	\odot		
Pulsing		\bigcirc	
Fast response time			\otimes
Dynamic temperature swings			\otimes
Rapid or erratic changes in flow requir- ing smoothed response and output	\otimes	\otimes	
Less-than-ideal straight run (without Vortab® flow conditioning)		\otimes	\otimes
Frequent cleaning required	\odot		
With VeriCal option and STP1XX models			

ST100 Series Flow Element Selection





with Ball Valve (*top*) and Medium Pressure Packing Gland with Ball Valve (*right*)



Excellent performance, preferred solution

□ = Good performance, acceptable solution

◎ = Not recommended

ST100 Series Insertion Flow Meters

Model	ST100	ST102	ST110	ST112	STP100	STP102	STP110	STP112
Flow Element								
-FPC Sensor Style	✓	 ✓ 						
-FP Sensor Style	v	v	v	~	v	✓	✓	v
-S Sensor Style	v	v						
316L SS Sensor	v	v	v	~	v	✓	✓	v
Hastelloy-C276 Sensor	v	v						
All Welded Element	v	v	v	~	v	✓	✓	v
Temperature Service and Measuring Range All ST models -40 °F [-40 °C] to:	≤ 350 °F [177 °C] ≤ 500 °F [260 °C] ≤ 850 °F [454 °C]	≤ 350 °F [177 °C] ≤ 500 °F [260 °C] ≤ 850 °F [454 °C]	≤ 350 °F [177 °C] ≤ 500 °F [260 °C]	≤ 350 °F [177 °C] ≤ 500 °F [260 °C]	Ex F	Rated: -22 °F to 2	76 °F [0 °C to 80 °C 212 °F [-30 °C to 10 FCl for special order, h	0°C]
Pressure Measurement Ranges						[3,4 bar (g)] [g=[11 bar (g)]	 0-500 psig [34 0-1000 psig [70 	
Process Connections								
Compression Fittings with variable '	'U" length up to 6	", 12", 21", 36" or 60	" [152 mm, 305 mm,	533 mm, 914 mm or	1524 mm]			
3/4" MNPT	v	V						
1" MNPT	v	v						
Flange, Tapped and Threaded for 3/4" NPT Compression Fitting	~	~						
Retractable Packing Glands* with v	ariable "U" length	n up to 6", 12", 21", 3	36" or 60" [152 mm,	305 mm, 533 mm, 91	14 mm or 1524 mm]	* Contact Fl	CI for pressures > 5	00 psi [34 bar (g)]
Low Pressure ≤ 50 psi [3,4 bar(g)]	✓	✓	~	✓	✓	✓	¥	✓
Medium Pressure ≤ 500 psi [34 bar(g)]	~	✓	~	✓	✓	✓	~	v
Fixed specify "U" length up to 60" [1	524 mm] maximum	1						
1" MNPT	v	¥	✓	v	v	✓	✓	v
Flanged	v	v	~	~	v	v	 ✓ 	v

ST100L In-Line For Line Sizes 1", 1 1/2", 2" [25 mm, 40 mm, 51 mm]

Model	ST100L
Flow Element	
FP Sensor Style	v
–S Sensor Style	v
316L SS Sensor	v
Hastelloy-C276 Sensor	v
All Welded Element	v
Temperature Service	≤ 250 °F [121 °C]
Process Connections	
1" Tubing	v
1" Pipe	v
1 1/2" Pipe	v
2" Pipe	✓
NPT (Male)	v
NPT (Female)	¥
Flanged	¥
Butt Weld	v









Single-point insertion flow meter for pipe sizes 2 1/2" [64 mm] and larger. Calibration ranges from 0.25 SFPS to 1000 SFPS [0,07 NMPS to 305 NMPS].

-Models ST100, STP100

In-line spool-piece flow meter for use in line sizes 1", 1 1/2", and 2" [DIN25, DIN40, and DIN50]. Typical calibration range is from 0.006 SCFM to 1850 SCFM [0,01 NCMH to 3140 NCMH].

-Model ST100L

Dual-element insertion flow meters with averaging mode for improved accuracy and repeatability in line sizes ≥ 12" [305 mm].

– Models ST102 A, ST112 A, STP102 A, STP112 A

VeriCal[™] In-Situ Calibration models are insertion flow meters with the FCI exclusive VeriCal in-situ calibration verification system.

– Models ST110, STP110, ST112, STP112

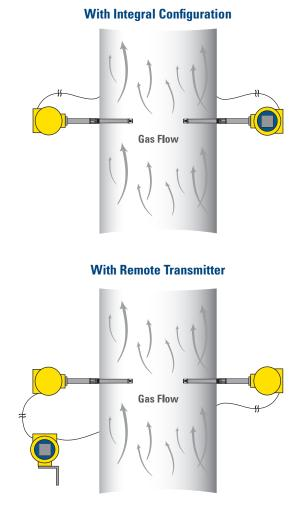


Two Sensor Averaging System

Applications involving line sizes 12 inches [305 mm] or greater can realize improved installation accuracy and repeatability by averaging the flow rates of two elements. Distorted, swirling and non-repeatable flow profiles can result in decreased accuracy of single point meters. In many cases, it is impractical or impossible to provide the required straight-run for a fully developed flow profile in large lines.

Models ST102 A, ST112 A, STP102 A and STP112 A overcome these flow profile concerns with a simple, economical "dual-element averaging system." The transmitter electronics will average the input from two independent flow elements into a single output. Each flow element can be independently configured for insertion length and process connection to allow installation flexibility. One flow element can be integral with the flow transmitter, or both can be configured as remote to accommodate easy access to terminal blocks and the optional digital display/optical four button interface. The flow transmitter also provides independent information for each flow element, saving time when performing service checks.

To help determine if your application will benefit from using a dual-element averaging system, contact your local representative or visit FCI online to utilize AVAL, FCI's proprietary evaluation software. With any two-element system, one element is always remote mounted while the other may be integrally mounted or remote mounted from the transmitter.



8

Add Pressure Measurement with "STP" Models

The "STP" models are the only thermal dispersion gas mass flow meters available featuring pressure measurement to create a triple function solution (flow + temperature + pressure) in a single tap point insertion instrument – an industry first and FCI exclusive feature.

A precision strain gauge pressure transducer is built into the STP probe assembly and integrated into the transmitter inputs and outputs. The transducer, connections and wiring assembly are enclosed within a compact, protective aluminum housing and incorporated into the flow element assembly. Four pressure ranges are available: 50, 160, 500 and 1000 psig [3,4; 11; 34 and 70 bar(g)] to maximize resolution and accuracy for your application. Pressure transducers are available in both Ex and non-Ex rated types.

In addition to the labor savings over installing and running power to multiple sensors, bus communication installation reduces bus wiring, nodes and interfacing because all three measurements are provided over a single bus connection. Analog outputs and alarm values are also user assignable to pressure measurement as required by your application. In STP models with the optional graphical/digital display, the pressure measurement value is added and continuously displayed.

Model STP100:	Single-point insertion flow element with flow, temperature and pressure
Model STP102:	Dual-element insertion flow element; both elements with flow, temperature and pressure
Model STP110:	Single-point insertion flow element with flow, temperature and pressure and VeriCal

Model STP112: Dual-element insertion flow element; both elements with flow, temperature and pressure, both elements with VeriCal



ST100 Series electronics include a user selectable and programmable data logging feature. Readings are stored to a removable, internal, board-mounted, micro-SD card (micro secure digital memory card). The supplied micro-SD card has a 2GB capacity capable of storing approximately 21 million readings. Recording time base is user selectable with maximum rate of 1 reading per second. The logging feature is selectable via the front panel menu or via the serial port and configuration software tools. Readings are stored in ASCII, comma separated format for easy uploading to spreadsheets such as MS-Excel.

Full Instrument Agency Approvals

ST100 Series meters are agency approved for hazardous environment installations. FCI products undergo rigorous agency testing and obtain their approvals on the entire instrument, not just the enclosure. This highest level of agency certification is your evidence of FCI's integrity. This ensures that every FCI instrument meets the intended safety requirements of your installation.

FM, FMc:	Class I, Division 1, Explosion proof, Groups B, C, D
	Class II/III, Division 1, Dust ignition proof, Groups E, F, G
	Class I, Division 2, Nonincendive, Groups A, B, C, D
	Class II, Division 2, Nonincendive, Groups E, F, G
	Class III, Division 1, 2, Dust ignition proof, indoor/outdoor
	Hazardous (classified) locations
	Type 4X/ IP67; NEC 500
ATEX:	EX d IIC Gb T6/T1 Ta = -40° C to 65° C;
	Ex tb IIIC T85°C/T450°C Db Ta = -40 °C to 65°C; IP67

IECEx: II 2 G Ex d IIC Gb T6/T1 Ta = -40° C to 65° C; IP67

CPA, NEPSI, Inmetro, GOST

CE approved, CRN

FCI continually obtains additional agency approvals; contact FCI for availability of other agency approvals.



Models STP100, STP102



VeriCal[™] In-Situ Calibration Verification

Models ST110, ST112, STP110 and STP112

- Validate performance on-site in minutes
- Save costs, no need to remove flow meter from process
- Comply with ISO and local regulations for periodic calibration verification
- Provides in-situ flow element cleaning

Models ST110, ST112, STP110 and STP112 include FCI's exclusive and patented VeriCal system. VeriCal provides you with the ability to perform periodic field validation and verification of the flow meter's measuring performance and calibration without extracting the flow meter from the pipe or process.

In gas flow processes with procedures or regulations requiring periodic calibration verification, an FCI flow meter configured with VeriCal provides the most convenient and lowest cost solution. Performing a verification with VeriCal also provides a secondary benefit of cleaning the flow element which helps ensure performance and reduce the need for routine maintenance.

The VeriCal option is comprised of three components:

VeriCal ready flow element – This specially-constructed flow element includes a flow port at the sensors, internal tubing, sonic nozzle and precision orifice, a ball valve to select "normal" or "VeriCal" operation and a welded and sealed inlet check valve to prevent hazardous process gases from escaping. After the flow meter system has been precision calibrated in FCI's NIST traceable flow laboratory, the lab also performs an additional nitrogen calibration and obtains five (5) baseline measurement points across the flow range to which all field checks using the VeriCal system are compared. With each ST110, ST112, STP110 or STP112, FCI provides a second calibration curve and printed document showing the five baseline VeriCal flow readings for use by your field technicians. This VeriCal calibration curve is stored within one of the ST100 Series' five calibration groups. The VeriCal calibration is quickly and easily accessed and recalled from the first menu screen on the display.

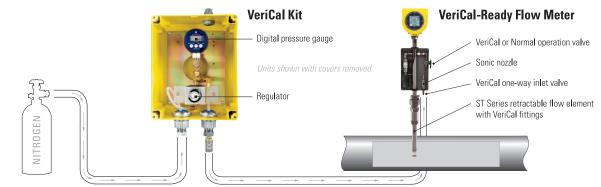
- VeriCal kit with fixtures and fittings to meter and control a precise flow of nitrogen ⁴ across the ST flow element. The VeriCal kit provides a specially designed 100 psig [6,9 bar(g)] pressure regulator and LCD digital pressure gauge packaged in a NEMA 4 (IP66) rated enclosure, and a 25 foot [7,6 m] air hose with quick disconnect fittings to connect the kit to the VeriCal ready flow element. The kit is fully portable or can be permanently mounted. The VeriCal kit, part number 020849-03, is ordered separately as a second line item. A single VeriCal kit can be used with and support any number of VeriCal-ready flow elements.
- Nitrogen source (user supplied) with a hose, regulated 125 psig to 150 psig [8,6 bar(g) to 10,3 bar(g)], either from an installed plant line or a portable supply tank. Typical test requires approximately 40 ft³ [1,1 m³] of nitrogen.

How It Works

With the VeriCal kit attached to the ST flow meter and the nitrogen source, a positive-pressure nitrogen injection is introduced⁴. With the ST flow element fully retracted from the actual flow stream and the ST set in the VeriCal Calibration group mode, the user adjusts the pressure at the VeriCal kit to inject small, controlled doses of nitrogen at specific pressures (prescribed on the FCI VeriCal calibration document). At each pressure point, flow readings are taken from the ST flow meter and compared to the respective baseline readings in the documentation provided by FCI. This procedure is performed at initial installation, then as often as desired.

Model ST110:	Single-point insertion flow meter configured with VeriCal
Model ST112:	Dual-element flow meter; both elements configured with VeriCal
Model STP110:	Single-point flow meter with pressure measurement configured with VeriCal
Model STP112:	Dual-element flow meter with pressure measurement option; both elements configured with VeriCal
P/N 020849-03:	VeriCal kit

⁴ Other gases may be used; contact FCI for specific information



Nitrogen and hose user supplied







Up to Five Unique Calibrations

While a single calibration is sufficient for many operations, the ST100 Series can provide up to five (5) unique calibration groups. Depending on your application need, this feature can provide significant cost and time savings. Some examples include:

Broaden measuring range – Extend the turndown ratio up to 1000:1 or have different ranges for the same gas to maximize accuracy and resolution under changing conditions. This is particularly beneficial with flares, which can require both a low flow range for normal operation and leak detection, and also a very high flow range for upset conditions. Multiple calibration group settings saves on the cost of using multiple flow meters.

Different mixtures of same gases – Embed calibrations to optimize flow measurement accuracy in dynamic or seasonally affected processes (e.g. Digester Gas Group 1 is 65% CH_4 , 35% CO_2 ; Group 2 is 62% CH_4 , 38% CO_2).

Different gases – Portable or temporary installations for multiple applications, or to reduce spare parts inventory in plants with multiple installations and applications. Multiple gases, such as dual fuel sources (e.g. natural gas and propane).





FCI's World Class Calibration Ensures Installed Accuracy

ST100 Series models are tested and calibrated to rigorous standards so that you get the instrument that does the job specified. To design and produce the highest quality flow instrumentation, FCI operates a world-class NIST traceable flow calibration laboratory with more than 18 flow stands certified to meet such stringent standards as MIL-STD 45662A and ANSI/NCSL Z-540.

To achieve the highest possible accuracy in ST100 Series, FCI utilizes these precision flow stands to flow actual gases and reference fluids matched to the temperature and process conditions of your application. Further utilizing the extensive flow laboratory capabilities, FCI has developed an all new, patent pending and scientifically engineered SpectraCal gas equivalency algorithm as an economical alternative to actual gas calibration.

Other suppliers are often limited only to air calibrations and rely on non-field tested or un-validated theoretical equivalencies for other gases and gas mixtures. This procedure can be inadequate and create measurement and output errors well outside published specifications. FCI calibration capabilities are un-matched in the industry, providing you with total confidence that your installation meets its published specifications and your application needs.


More than 18 precision flow stands to match NIST traceable fluids, process conditions, flow rates and line sizes specified in your application.







ST100 Series Features



ST100 Series Mass Flow Meter Specifications

Instrument

Measuring Capability ST1XX Models: Flow rate, total flow and temperature STP1XX Models: Flow rate, total flow, temperature and pressure

Basic Style

- **ST100:** Insertion, single-point
- **ST100L:** In-line (spool piece), single-point
- **ST102:** Insertion, dual-element system
- **ST110:** Insertion, single-point with VeriCal[™] capability
- **ST112:** Insertion, dual-element system with VeriCal capability
- **STP100:** Insertion, single-point with pressure measurement
- STP102: Insertion, dual-element system with pressure measurement
- **STP110:** Insertion, single-point with pressure measurement and VeriCal capability
- **STP112:** Insertion, dual-element system with pressure measurement and VeriCal capability
- Flow Measurement Range Insertion Style: 0.25 SFPS to 1000 SFPS [0,07 NMPS to 305 NMPS] ST100L In-line: 0.0062 SCFM to 1850 SCFM [0.01 Nm³/h to 3,140 Nm³/h] – Air at standard conditions; 70 °F and 14.7 psia [0 °C and 1,01325 bar(a)]
- Temperature Measurement Range Up to 850 °F [454 °C] commensurate with element; see Operating Temperature in Flow Element specification
- Pressure Measurement Range (STP Models) Available Ranges: 0 psig to 50 psig [0 bar(g) to 3,4 bar(g)]
 - 0 psig to 160 psig [0 bar(g) to 11 bar(g)] 0 psig to 160 psig [0 bar(g) to 11 bar(g)] 0 psig to 500 psig [0 bar(g) to 34 bar(g) 0 psig to 1000 psig 0 bar(g) to 70 bar(g)]
- Media: All gases that are compatible with the flow element material

Accuracy

Flow:

Gas Specific Calibration: $\pm 0.75\%$ reading, $\pm 0.5\%$ full scale **Temperature:** $\pm 2 \,^{\circ}F [\pm 1,1 \,^{\circ}C]$ (display only, flow rate must be greater than 5 AFPS [1,5 m/sec]) **Pressure (STP Models):** $\pm 1.0\%$ of span

Temperature Coefficient

With optional temperature compensation; valid from 10% to 100% of full scale calibration

Flow: Maximum $\pm 0.015\%$ of reading / °F up to 850 °F $[\pm 0.03\%$ of reading / °C up to 454 °C]

Repeatability

Flow: ±0.5% reading

Temperature: $\pm 1 \degree F$ [$\pm 1 \degree C$] (flow rate must be greater than 5 AFPS [1,5 NMPS])

Pressure (STP Models): ≤0.1% of span

Turndown Ratio

Normally factory set and field adjustable from 2:1 to 100:1 within calibrated flow range; up to 1000:1 possible with factory evaluation of application

Temperature Compensation

Standard: $\pm 30 \degree F [\pm 16 \degree C]$ Optional: $\pm 100 \degree F [\pm 55 \degree C]$

Agency Approvals

FM, FMc: Class I, Division 1, Explosion proof, Groups B, C, D Class II/III, Division 1, Dust ignition proof, Groups E, F, G Class I, Division 2, Nonincendive, Groups A, B, C, D Class II, Division 2, Nonincendive, Groups E, F, G Class III, Division 1, 2, Dust ignition proof, indoor/outdoor Hazardous (Classified) locations Type 4X/ IP67 (per NEC 500)

ATEX:	EX d IIC Gb T6/T1 Ta= - 40°C to 65°C;	
	Ex tb IIIC T85°C/T450°C Db Ta = - 40°C to 65°C; IP67	
IECEx :	II 2 G Ex d IIC Gb T6/T1 Ta = - 40°C to 65°C; IP67	
Other:	NEPSI, Inmetro, GOST, CRN, CPA, CE marking	

Calibration: Performed on NIST traceable flow stands and equipment

Flow Element

Material of Construction

All-welded 316L stainless steel; Hastelloy-C optional

Operating Pressure

ST100, ST102, ST110, ST112 Insertion Style Metal ferrule: 1000 psig [70 bar (g)] Teflon ferrule: 150 psig [10 bar (g)] (200 °F [93 °C] maximum) Fixed Connection NPT: 1000 psig [70 bar (g)] Fixed Connection Flanged: per flange rating

STP Models See pressure sensor specifications

Same as ST type above or per pressure sensor specification, whichever is lower **Model ST100L** *In-line style*

1000 psig [70 bar(g)]

Operating Temperature (Process) ST100, ST102 Insertion Style

All Flow Elements (– FPC, – FP and – S): -40 °F to 350 °F [-40 °C to 177 °C] -40 °F to 500 °F [-40 °C to 260 °C] -40 °F to 850 °F [-40 °C to 454 °C]

ST110, ST112 Insertion Style

– FP Style Flow Element:
 -40 °F to 350 °F [-40 °C to 177 °C]
 -40 °F to 500 °F [-40 °C to 260 °C]

STP Series Insertion Style

- FP Style Flow Element:

Standard: 32 °F to 176 °F [0 °C to 80 °C] Ex Rated: -22 °F to 212 °F [-30 °C to 100 °C]

Limited by pressure transducer; contact FCI for special order, higher temperature service

ST100L In-line Style

– FP and – S Style Flow Element:

-40 °F to 257 °F [-40 °C to 125 °C]

Process Connection

Compression Fittings Models ST100 and ST102 only 3/4" or 1" male NPT, stainless steel with adjustable Teflon ferrule or metal ferrule; or flanged tapped and threaded for 3/4" fitting, ANSI or DIN flanges Compression fittings not available with 850 °F [454 °C] temperature versions of ST100 or ST102

Retractable Packing Glands

Low pressure 50 psig [3,5 bar (g)] or medium pressure 500 psig [34 bar (g)] with graphite or Teflon packing material; 1 1/4" male NPT or ANSI or DIN flange

Teflon packing required when process media is ozone, chlorine or bromine; remote mount required when medium pressure packing gland is required

Fixed Fittings/All Welded

1" male NPT or ANSI or DIN flange

Insertion Length

- Field adjustable lengths:
 - 1" to 6" [25 mm to 152 mm] 1" to 12" [25 mm to 305 mm]
 - 1" to 21" [25 mm to 533 mm]
 - 1" to 36" [25 mm to 914 mm]
 - 1" to 60" [25 mm to 1524 mm]

Fixed lengths from 2.6" to 60" [66 mm to 1524 mm]

ST100 Specifications Cont'd

ST100L In-line Flow Tube

Flow element is threaded and keyed in an in-line flow tube, calibrated and supplied as a spool-piece; options include low flow injection tubes and built-in Vortab flow conditioners for optimum low flow rangeability and performance

Size: 1" diameter tubing; 1", 1 1/2" or 2" schedule 40 pipe **Length:** 9 nominal diameters

Process Connections: Female NPT, male NPT, ANSI or DIN flanges, or butt weld prepared

Option: Flanges sized for flow tube

- Remote Transmitter Configurations: Transmitter may be mounted remotely from flow element using interconnecting cable (up to 1000' [300 m]); remote configuration required with medium pressure packing gland process connection
- STP Models: Specifications on Pressure Sensor

Standard Sensor	PSI	Bar	PSI	Bar	PSI	Bar	PSI	Bar	
Pressure range	50	3,4	160	11	500	34	1000	70	
Over pressure safety	100	7	290	20	1000	70	1740	120	
Burst pressure	250	17,24	500	34	2500	172	7975	550	
Wetted Materials: Connection Pressure Sensor		6L 8-8 SS	31 31	6L 6L	31 31			316L 316L	
Ex Rated Sensor	PSI	Bar	PSI	Bar	PSI	Bar	PSI	Bar	
Ex Rated Sensor Pressure range	PSI 50	Bar 3,4	PSI 160	Bar 11	PSI 500	Bar 34	PSI 1000	Bar 70	
Pressure range	50	3,4	160	11	500	34	1000	70	

Flow Transmitter/Electronics

Operating Temperature:

Single element models: -40 °F to 150 °F [-40 °C to 65 °C] Dual element models: ST102, ST112, STP102, STP112 -40 °F to 130 °F [-40 °C to 54 °C]

Input Power

- AC: 85 V to 265 Vac, 50 Hz to 60 Hz;
- Single element: 10 watt; dual element: 13.1 watt maximum **DC:** 24 Vdc \pm 20%;

Single element: 9.6 watt; dual element: 13.2 watt maximum

Outputs

Analog

Standard: Three (3) 4-20 mA*, 0-1kHz, or 0-10 kHz pulse/frequency 4-20 mA outputs are user assignable to flow rate, temperature and/or if so equipped, pressure; outputs are user programmable to full flow range or subsets of full flow range; pulse/frequency output is user selectable as pulse for external counter/flow totalizer, or as 0-1 kHz or 0-10 kHz frequency representing flow rate

* Outputs are isolated and have fault indication per NAMUR NE43 guidelines, user selectable for high (>21.0 mA) or low (<3.6 mA)

Digital

Standard: USB, Ethernet (for use in configuration and as service port) Optional: HART (comes standard with analog outputs, V7 compliant) FOUNDATION fieldbus H1, PROFIBUS PA or Modbus RS-485

Auxiliary Inputs

Two 4-20 mA input channels; used for FCI administered special configurations to allow ST100 Series to accept inputs from external devices such as gas analyzers, gas composition or pressure sensors

Enclosures

Main Transmitter/Electronics:

NEMA 4X, IP67; polyester powder coated aluminum or optional in stainless steel; 4 conduit ports threaded as 1/2 " NPT or M20x1.5; 7.74" x 5.40" x 5.00" [196.6 mm x 137.2 mm x 127 mm]

Local Enclosure (Remote Configuration):

Model ST100L, Models ST100 and ST102 <u>without</u> packing gland option: NEMA 4X, IP67; polyester powder coated aluminum; 2 conduit ports threaded as 1/2" NPT or M20x1.5; 3.75" x 4.00" x 3.24" [95 mm x 102 mm x 82 mm]

Models ST100 and ST102 <u>with</u> packing gland option; ST110, ST112 and all STP Models:

NEMA 4X, IP67; polyester powder coated aluminum; 1 conduit port threaded as 1" NPT or M20x1.5; 5.40" x 4.82" [137.2 mm x 122 mm]

All models with stainless steel enclosure option: NEMA 4X, IP67; stainless steel; 1 conduit port threaded as 1 " NPT or M20x1.5; 5.40 " x 4.82 " [137.2 mm x 122 mm]

Data Logger

User programmable for readings per time increment to a maximum of 1 reading/second; removable, circuit board-mountable 2GB micro-SD (secure digital) memory card supplied; stores approximately 21M readings in ASCII comma-separated format

Readout/Display and Optical Touch Buttons (Optional):

- Large 2" x 2" [50 mm x 50 mm] LCD; digital plus bar graph and engineering units
- Digital displays of flow rate, total flow, temperature and pressure (with STP models); user selectable for engineering units
- Analog bar graph of flow rate
- Alarm status indication
- User programmable 17 alphanumeric character field associated with each calibration group
- Set-Up & Service mode displays text and service codes
- Backlighted backlight activated by proximity motion detection, or user may set for always on
- Four (4) optical touch buttons for user programming of instrument set-up and service interrogation
- Optical touch button activation through front window no need to open enclosure to access or activate
- Display is electronically rotatable in 90° increments to optimize viewing angle

Note: If readout/display not ordered, all user set-up and service interrogation must be done via computer link to bus comm and/or USB port.

Other Options

Vortab Flow Conditioners

Available for all line size applications; standard choice with Model ST100L (in-line)

Sun Shield

Shades main transmitter, electronics and display from direct sunlight; 316L stainless steel

FCI PN 023241-01 *Integral transmitter* FCI PN 023237-01 *Remote transmitter*

Ball Valves / Cable Glands

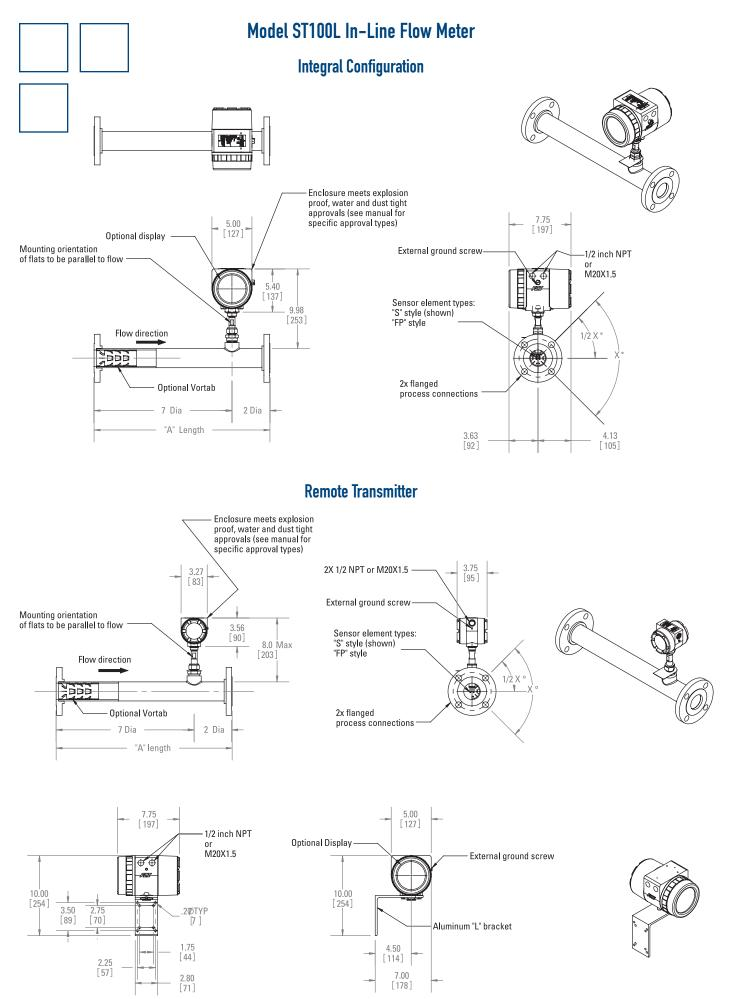
Element Coatings and Materials

For service in highly corrosive gases or with erosive particulates, FCI can provide special coatings and wetted materials to protect the element and provide longer service life; examples include Kynar, Tantalum, and chromium carbide

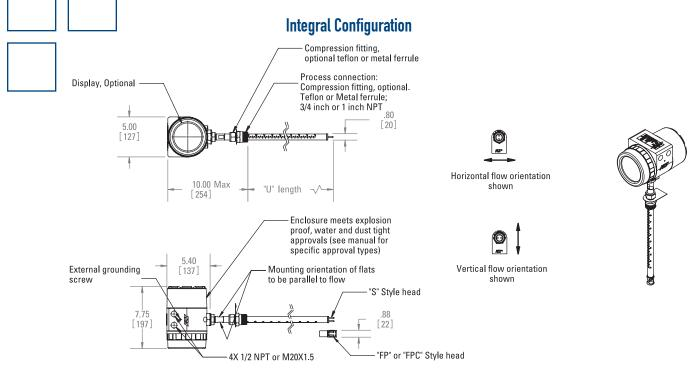
Certification and Testing Documentation

Specifications at reference operating conditions of 70 °F, 14.7 psia [21.1 °C, 1.013bar(a)] and straight pipe run 20d upstream, 10d downstream

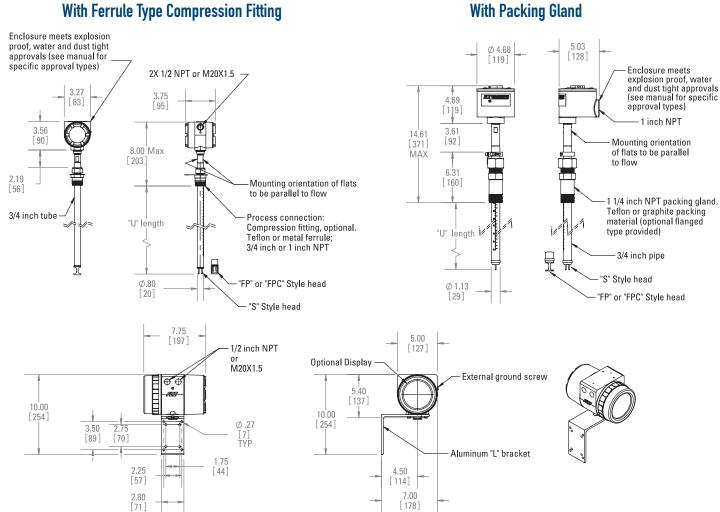
FCI is a continuous improvement company; specifications subject to change without notice



Model ST100 Single-Point, ST102 Dual-Element Insertion Flow Meter



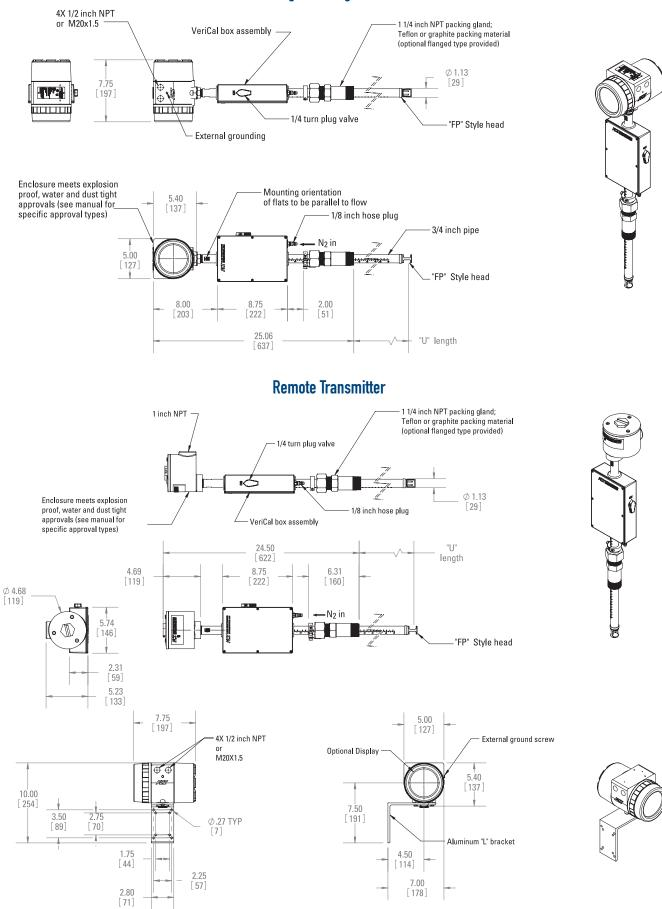
Remote Transmitter



16

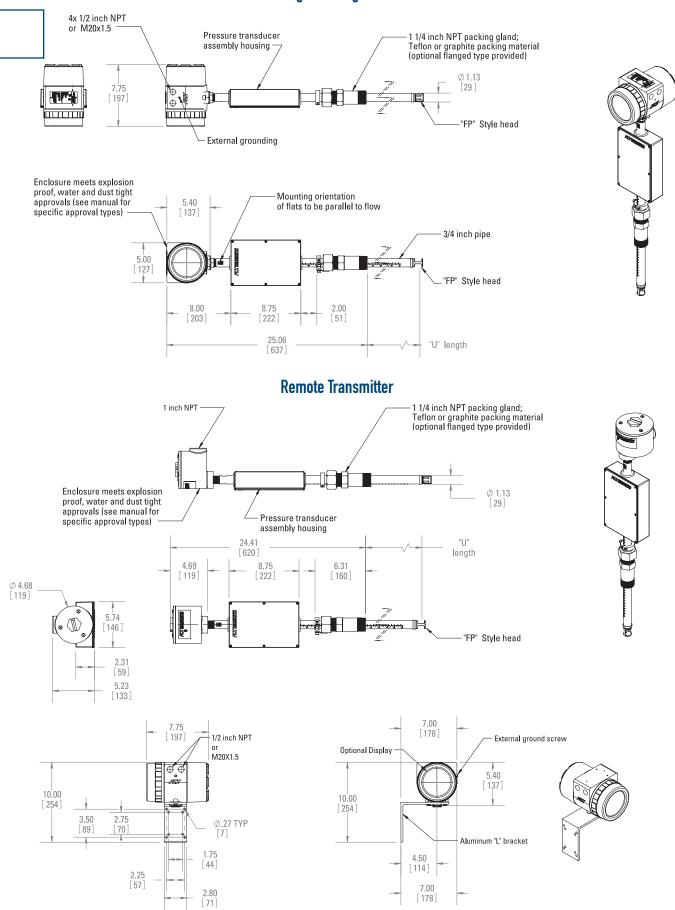
Model ST110 Single-Point, ST112 Dual-Element Insertion Flow Meter

Integral Configuration



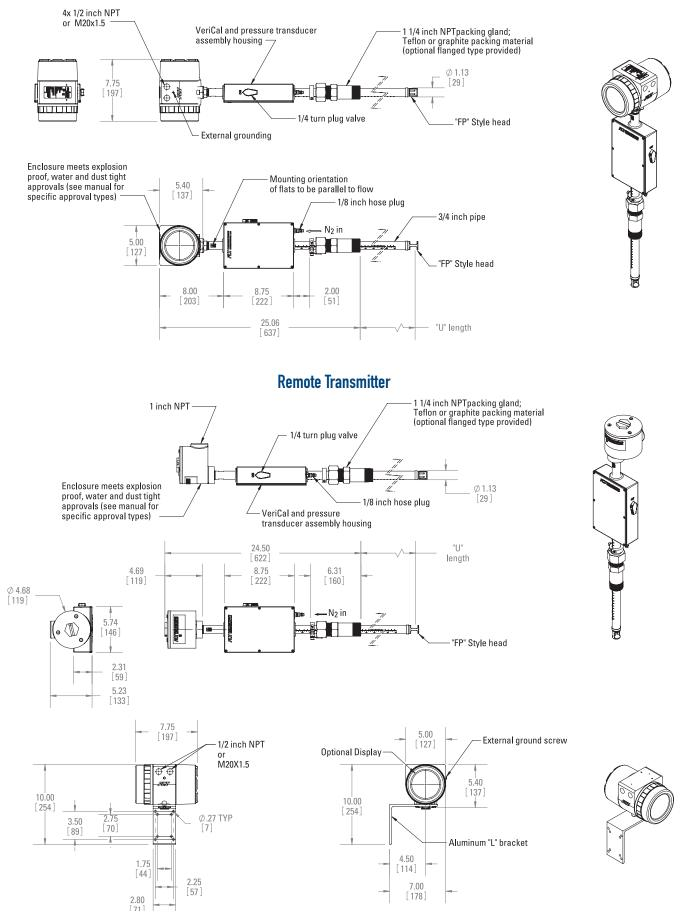
Model STP100 Single-Point, STP102 Dual-Element Insertion Flow Meter

Integral Configuration



Model STP110 Single-Point, STP112 Dual-Element Insertion Flow Meter

Integral Configuration





FLUID COMPONENTS ® INTERNATIONAL LLC

Locally Represented By:



Representantes / Distribuidores Exclusivos Buenos Aires, Argentina

Tel.: (54 - 11) 5352-2500 Email: info@dastecsrl.com.ar Web: www.dastecsrl.com.ar

Visit FCI online at www.FluidComponents.com | FCI is ISO 9001:2000 and AS9100 Certified

FCI World Headquarters

1755 La Costa Meadows Drive | San Marcos, California 92078 USA Phone: 760-744-6950 Toll Free (US): 800-854-1993 Fax: 760-736-6250

FCI Europe

Persephonestraat 3-01 | 5047 TT Tilburg, The Netherlands | Phone: 31-13-5159989 Fax: 31-13-5799036

FCI Measurement and Control Technology (Beijing) Co., LTD | www.fluidcomponents.cn

Room 107, Xianfeng Building II, No.7 Kaituo Road, Shangdi IT Industry Base, Haidian District | Beijing 100085, P. R. China **Phone:** 86-10-82782381 **Fax:** 86-10-58851152

1213 4000

Doc. No. 02MK011474 D

© Copyright 2010 by Fluid Components International LLC. All rights reserved. Manufactured in accordance with one or more of the following patents: US Patent Numbers: 4,981,368, 5,111,682, 5,117,216, 5,134,772, 5,152,049, 5,167,153, 5,780,737, 5,600,528, 5,913,250, 6,208,254, 6,340,243, 6,628,202, 6,843,110, 7,191,645; China Patent Numbers: ZL00815586.0, ZL03817053.1. FCI is a registered trademark of Fluid Components International LLC. Information subject to change without notice.